

UNIVERSITY OF CAMBRIDGE INTERNATIONAL EXAMINATIONS General Certificate of Education Advanced Level

CANDIDATE NAME		
CENTRE NUMBER		CANDIDATE NUMBER
CHEMISTRY		9701/42
Paper 4 Structu	ired Questions	May/June 2013
		2 hours
Candidates answer on the Question Paper.		
Additional Mater	rials: Data Booklet	

READ THESE INSTRUCTIONS FIRST

Write your Centre number, candidate number and name on all the work you hand in. Write in dark blue or black pen. You may use a soft pencil for any diagrams, graphs or rough working. Do not use staples, paper clips, highlighters, glue or correction fluid. DO **NOT** WRITE IN ANY BARCODES.

Section A

Answer all questions.

Section B Answer all questions.

You may lose marks if you do not show your working or if you do not use appropriate units. A Data Booklet is provided.

Electronic calculators may be used.

At the end of the examination, fasten all your work securely together. The number of marks is given in brackets [] at the end of each question or part question.

For Exam	iner's Use
1	
2	
3	
4	
5	
6	
7	
8	
Total	

This document consists of 16 printed pages and 4 blank pages.



Section A

Answer all the questions in the spaces provided.

- 1 A bromoalkane, R–Br, is hydrolysed by aqueous sodium hydroxide.
 - (a) (i) Write a balanced equation for this reaction.

.....

(ii) What type of reaction is this?

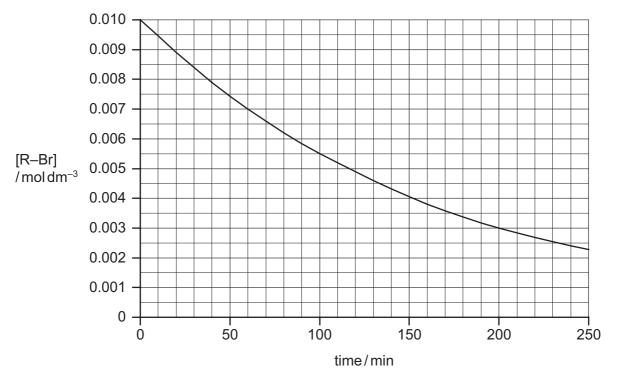
[2]

For

Examiner's Use

(b) The concentration of bromoalkane was determined at regular time intervals as the reaction progressed.

Two separate experiments were carried out, with different NaOH concentrations. The graph below shows the results of an experiment using $[NaOH] = 0.10 \text{ mol dm}^{-3}$.



When the experiment was repeated using $[NaOH] = 0.15 \text{ mol dm}^{-3}$, the following results were obtained.

time/min	[R–Br]/moldm ⁻³
0	0.0100
40	0.0070
80	0.0049
120	0.0034
160	0.0024
200	0.0017
240	0.0012

(i) Plot these data on the axes above, and draw a line of best fit.

(ii) Use one of the graphs to confirm that the reaction is first order with respect to R–Br. Show all your working, and show clearly any construction lines you draw.

For Examiner's Use

(iii) Use the graphs to calculate the order of reaction with respect to NaOH. Show all your working, and show clearly any construction lines you draw on the graphs.

(iv) Write the rate equation for this reaction, and calculate the value of the rate constant.

rate =

[7]

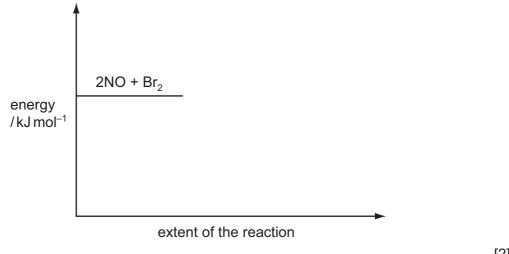
(c) Nitric oxide, NO, and bromine vapour react together according to the following equation.

 $2NO(g) + Br_2(g) \rightarrow 2NOBr(g)$ $\Delta H = -23 \text{ kJ mol}^{-1}$

The reaction has an activation energy of +5.4 kJ mol⁻¹.

Use the following axes to sketch a fully-labelled reaction pathway diagram for this reaction.

Include all numerical data on your diagram.



[2]

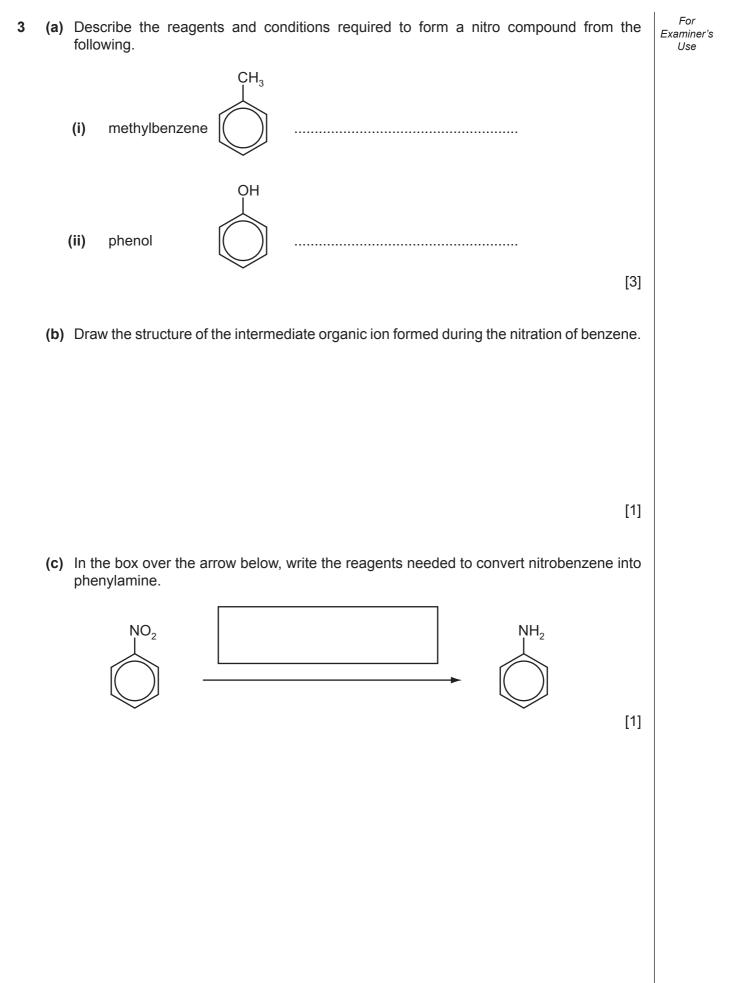
[Total: 11]

2 (a) (i) With the aid of a fully-labelled diagram, describe the standard hydrogen electrode.

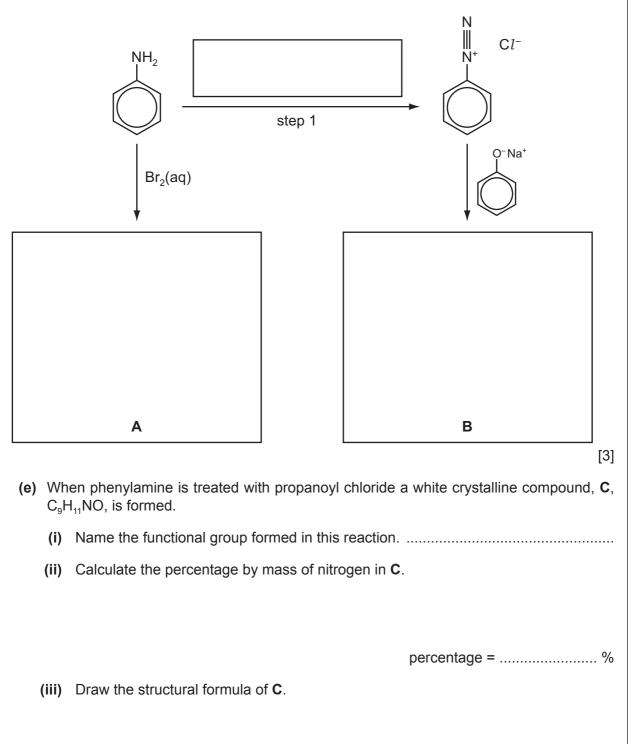
For Examiner's Use

(ii)	Use the <i>Data Booklet</i> to calculate the standard cell potential for the reaction between Cr^{2+} ions and $Cr_2O_7^{2-}$ ions in acid solution, and construct a balanced equation for the reaction.
	$E_{\text{cell}}^{\bullet}$ =V
(iii)	equation Describe what you would see if a blue solution of Cr^{2+} ions was added to an acidified solution of $Cr_2O_7^{2-}$ ions until reaction was complete.
	[8]

(b) A buffer solution is to be made using 1.00 mol dm ⁻³ ethanoic acid, CH ₃ CO ₂ H, an 1.00 mol dm ⁻³ sodium ethanoate, CH ₃ CO ₂ Na. Calculate to the nearest 1 cm ³ the volumes of each solution that would be required to make 100 cm ³ of a buffer solution with pH5.50. Clearly show all steps in your working. K _a (CH ₃ CO ₂ H) = 1.79 × 10 ⁻⁵ mol dm ⁻³	Use
volume of 1.00 mol dm ⁻³ CH ₃ CO ₂ H =cn	1 ³
volume of 1.00 mol dm ⁻³ CH ₃ CO ₂ Na =cn [4	1 ³ •]
(c) Write an equation to show the reaction of this buffer solution with each of the following(i) added HC1	
(ii) added NaOH	
	2]
(d) Choose one reaction in organic chemistry that is catalysed by an acid, and write the structural formulae of the reactants and products in the boxes below.	e
] 3]
[Total: 1]	



- (d) Phenylamine can be converted into the organic compounds A and B.
 - (i) Suggest the structural formulae of **A** and **B** in the boxes below.
 - (ii) Suggest suitable reagents and conditions for step 1, and write them in the box over the arrow.



[3]

[Total: 11]

For

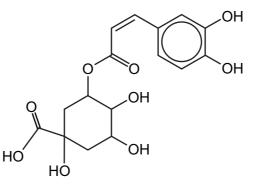
Examiner's Use

(a)	(i)	Suggest why transition elements show variable oxidation states in their compounds whereas s-block elements like calcium do not.	For Examiner's Use
	(ii)	Calculate the oxidation number of the metal in each of the following ions.	
		VO ₂ ⁺	
		CrF ₆ ²⁻	
		MnO ₄ ²⁻ [4]	
(b)		plain why transition element complexes are often coloured whereas compounds of lock elements such as calcium and sodium are not.	
		[4]	
(c)	SO	P_2 and MnO ₄ ⁻ react together in acidic solution.	
		Use the <i>Data Booklet</i> to construct a balanced equation for this reaction.	
	(ii)	Describe the colour change you would see when $SO_2(aq)$ is added to a sample of acidified $KMnO_4$ until the SO_2 is in excess.	
		from to	
(d)		[3] scribe the observations you would make when $NH_3(aq)$ is added gradually to a solution ntaining Cu^{2+} ions, until the NH_3 is in an excess.	
	001		
		[3]	
		[Total: 14]	

8

© UCLES 2013

5 Coffee beans contain chlorogenic acid.



chlorogenic acid

- (a) (i) Draw circles around any chiral centres in the above structure.
 - (ii) Write down the molecular formula of chlorogenic acid.

.....

(iii) How many moles of $H_2(g)$ will be evolved when 1 mol of chlorogenic acid reacts with an excess of sodium metal?

.....

(iv) How many moles of NaOH(aq) will react with 1 mol of chlorogenic acid under each of the following conditions?

in the cold

on heating

[6]

For

Examiner's Use

OH OH OH dil. H⁺(aq) chlorogenic acid heat HO ОH OH HO ΗÒ D Ε conc. H_2SO_4 $Br_2(aq)$ heat in excess G (i) What type of reaction is chlorogenic acid undergoing when **D** and **E** are formed? When compound **D** is heated with concentrated H_2SO_4 , compound **F**, $C_7H_6O_3$, is formed. Compound **F** evolves $CO_2(g)$ when treated with $Na_2CO_3(aq)$, and decolourises $Br_2(aq)$, giving a white precipitate. It does not, however, decolourise cold dilute acidified KMnO₄. When compound **E** is treated with an excess of $Br_2(aq)$, compound **G** is produced. (ii) If the test with cold dilute acidified KMnO₄ had been positive, which functional group would this have shown to be present in F? (iii) Name the functional groups in compound **F** that would react with the following. Na₂CO₃(aq) Br₂(aq) (iv) Suggest structures for compounds F and G and draw them in the relevant boxes above.

https://xtremepape.rs/

Ε.

(b) On heating with dilute aqueous acid, chlorogenic acid produces two compounds, D and

For Examiner's Use (\mathbf{v}) Compound \mathbf{E} is one of a pair of stereoisomers.

What type of stereoisomerism is shown by compound E?

.....

(vi) Draw the structure of the other stereoisomer in the box below.



[8]

For

Examiner's Use

(c) Calculate the volume of 0.1 mol dm⁻³ NaOH that is needed to react completely with 0.1 g of compound E.

volume = cm³ [3]

[Total: 17]

BLANK PAGE

Section B

Answer **all** the questions in the spaces provided.

- 6 There are two important polymerisations that occur within living organisms protein synthesis and the formation of DNA.
 - (a) Complete the table by placing a tick (✓) in the correct column to indicate in which process each substance could be used.

substance	protein synthesis	formation of DNA
cysteine		
cytosine		
glutamine		
guanine		

[3]

For

Examiner's Use

- (b) DNA consists of a double helical structure.
 - (i) Describe the bonding between the two strands in DNA and state which part of each strand is joined by it.

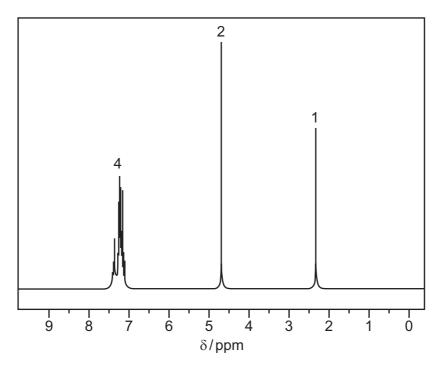
	(ii)	How does the strength of this bonding relate to the mechanism of the replication of DNA?
		[4]
(c)		ne diseases are caused by changes in the structure of proteins. Explain the genetic is of these changes.
		[3]
		[Total: 10]

For Examiner's Use

- 14
- **7** The techniques of mass spectrometry and NMR spectroscopy are useful in determining the structures of organic compounds.
 - (a) The three peaks of highest mass in the mass spectrum of organic compound L correspond to masses of 142, 143 and 144. The ratio of the heights of the M:M+1 peaks is 43.3:3.35, and the ratio of heights of the M:M+2 peaks is 43.3:14.1.
 - (i) Use the data to calculate the number of carbon atoms present in L.

(ii) Explain what element is indicated by the M+2 peak.

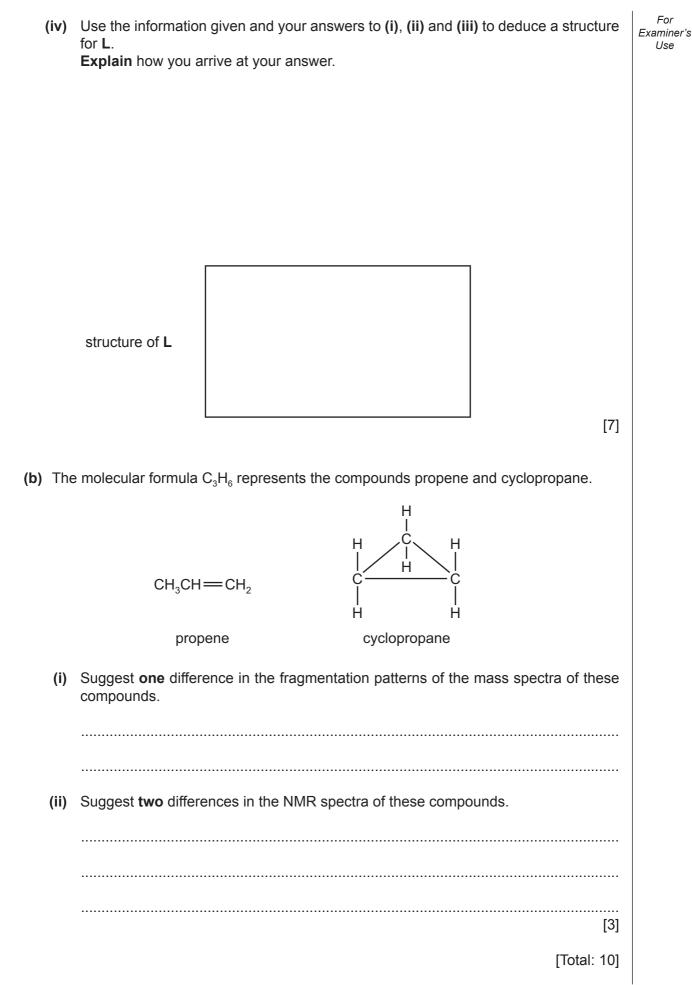
Compound ${\sf L}$ reacts with sodium metal. The NMR spectrum of compound ${\sf L}$ is given below.



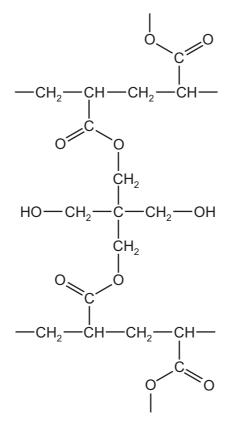
(iii) What does the NMR spectrum tell you about the number of protons in L and their chemical environments?

.....

9701/42/M/J/13



- 8 In recent years there has been considerable interest in a range of polymers known as 'hydrogels'. These polymers are hydrophilic and can absorb large quantities of water.
 - (a) The diagram shows part of the structure of a hydrogel.



The hydrogel is formed from chains of one polymer which are cross-linked using another molecule.

- (i) Draw the structure of the monomer used in the polymer chains.
- (ii) State the type of polymerisation used to form these chains.

(iii) Draw the structure of the molecule used to cross-link the polymer chains.

https://xtremepape.rs/

For Examiner's Use

	(iv)	During the cross-linking, a small molecule is formed as a by-product. Identify this molecule.	For Examiner's Use
		[5]	
(b)		ce a hydrogel has absorbed water, it can be dried and re-used many times. Iain why this is possible, referring to the structure on the opposite page.	
		[2]	
(c)		every available side chain in the polymer is cross-linked, and the amount of ss-linking affects the properties of the hydrogel.	
	(i)	The amount of cross-linking has little effect on the ability of the gel to absorb water. Suggest why this is the case.	
	(ii)	Suggest one property of the hydrogel that will change if more cross-linking takes place. Explain how the increased cross-linking brings about this change.	
		[3]	

[Total: 10]

BLANK PAGE

BLANK PAGE

Permission to reproduce items where third-party owned material protected by copyright is included has been sought and cleared where possible. Every reasonable effort has been made by the publisher (UCLES) to trace copyright holders, but if any items requiring clearance have unwittingly been included the publisher will be pleased to make amends at the earliest possible opportunity.

University of Cambridge International Examinations is part of the Cambridge Assessment Group. Cambridge Assessment is the brand name of University of Cambridge Local Examinations Syndicate (UCLES), which is itself a department of the University of Cambridge.